# **Formatting Notes:**

# Strengthening Care Opportunities through Partnership in Ethiopia (SCOPE) Program, University of Washington

**Tesfa Program** 

**UW SCOPE Logo & Tesfa Logo** 

Funder:

Communities of Opportunity
COO Logo

Date: August 2021

Primary Authors:
Ashenafi S. Cherkos, PhD. Candidate in Epidemiology
Adino Tesfahun, PhD. Candidate in Epidemiology

Document Description:
Analysis of Tesfa Program's Community Survey Data

Document nickname: Survey Analysis

Title Idea:

Lived Experiences of Amharic-Speaking Ethiopian Community Members: Analysis of Tesfa Program's Community Survey Data

## **Background**

The COVID-19 pandemic has caused millions of cases of severe disease and death since December 2019. By June 2021, more than 40 million cases and more than 600,000 deaths occurred in the United States, with ethnic minorities and immigrants disproportionately bearing the impacts of the pandemic (1). Amharic is one of the major languages other than English spoken in the Seattle-area. According to the 2014 US Census, the number of Ethiopian-born residents in King County ranked third in the country (2). Language, socioeconomic, and other communication barriers have hindered community members from coping with the dramatic changes to their livelihoods caused by the COVID-19 pandemic.

The Tesfa Program conducted a survey in spring 2021 to examine the sociodemographic characteristics, technology literacy and access, language skills, sources of trusted health information, and experiences and impact of COVID-19 of Amharic-speaking Ethiopian communities living in King County. The survey's goal was to better understand the community's experiences during the pandemic and determine how future public health and social service efforts might better engage them. This report summarizes results from the Tesfa Program survey, conducted among Tesfa Program participants from the Ethiopian community in King County between April to May 2021 (n=173). The survey results informed the design of the Tesfa Program's outreach and engagement toolkit to improve the capacity of agencies that serve the Ethiopian community in King County. We hope this survey will serve as a basis for future studies that consider immigrant communities.

#### Recommendations

The following recommendations are based on the results of the survey:

Tailor and test health messages for this community that consider appropriate language, cultural norms, and accessibility. Most survey respondents from the Ethiopian community in King County were in the labor force and had lower education and household income levels. Many respondents were frontline workers who could not work remotely and took risks to avoid socioeconomic hardship during the pandemic. Respondents indicated struggles with housing, child care, and food security that also contributed to their struggles during the pandemic. Thus, specially tailored health messages on platforms commonly accessed by this community will be more impactful at supporting community health. Future interventions should consider that almost all of the respondents have access to a cellphone and/or computers and the internet, and more than half of the respondents used virtual handouts (70.5%) and social media articles (51.4%) to learn about the COVID-19 test.

Provide free transportation services to vaccination sites, paid work leave or financial incentives for vaccination, and more accessible mechanisms for making vaccine appointments

**for this community.** 37% of survey respondents struggled to make a vaccine appointment or get to a vaccination site. Given the disproportionate burden of Covid-19 on this community, special accommodations should be made to improve access to vaccines. In addition, future initiatives should avoid fully online registrations for vaccination and provide a walk-in option to promote access.

Health information messages should be in Amharic and feature members of the Amharic-speaking community. Survey respondents trusted health information from Amharic-speaking Ethiopian community members, and about one-third were not comfortable writing/reading English. Therefore, health information targeting this community would have more influence if prepared in Amharic and featured Ethiopians. Repeated and targeted health education might be helpful to refute conspiracy theories by increasing perceived susceptibility, severity, and benefit. Lower English literacy rates among survey respondents may indicate higher susceptibility to misinformation like anti-vaccine conspiracy theories. Efforts should be made to combat misinformation with messages from trusted, community-specific sources.

Disseminate targeted health information on community-accepted online platforms for a broad reach, but provide an option for person-to-person support. The vast majority of the survey respondents had computers, cell phones, and internet access, and most were comfortable using a computer. While this may represent an overestimation for the community as a whole (given the survey was provided online), it indicates general comfort with accessing information online. Online information should make use of videos and graphics to help readers better navigate the site. Long paragraphs of text should be avoided. Given language challenges and the complexity of health information and services, we strongly recommend supplementing online materials with communication options that allow for person-to-person dialogue to clarify information, respond to questions, and help navigate complex systems. Examples include call centers and office hours.

**Utilize Facebook, Viber, Telegram, and WhatsApp to reach this community.** The majority of survey respondents used Facebook, Viber, Telegram, and WhatsApp for communication and learning about current events. It is worth noting that other popular social media applications such as Instagram and TikTok were not commonly used, according to survey respondents. Thus, public health information dissemination with a targeted social media strategy may be highly effective but should be tailored for this population.

Leverage trust in public health institutions, specifically the Washington State Department of Health (DOH). Survey respondents from the Amharic-speaking Ethiopian community indicated high levels of trust in information sourced from DOH. Health information that comes from the Department of Health (DOH) should be translated and tailored to fit this community.

Online health information materials should be available in virtual PDFs that don't need to be downloaded. Survey respondents indicated difficulty with downloading PDFs from the internet. One interpretation of this challenge may be that many community members access the web on cell phones and downloads affect cell phone data charges. Future interventions should consider using virtual PDF files to increase accessibility.

Health education and promotion targeting this community should consider socioeconomic status, feasibility, and practicability. The prevalence of COVID-19 was high in our survey respondents and indicated a disproportionately high number of COVID-19 cases among

Amharic-speaking community members. Thus, health information disseminated on preventing disease and the importance of taking necessary precautions in this community will have paramount significance in lowering disease incidence. Many respondents were essential workers with jobs that require people to be physically present at the workplace, placing an additional risk on respondents. Members of this community who took the survey also reported lower income levels and larger household sizes, posing challenges for people who need to be isolated from other family members due to potential exposure to COVID-19. Health education and promotion targeting this community should consider the feasibility of recommendations in communications for its targeted audience. Thus, unless the strategies to prevent diseases are well-considered, proposed harm reduction interventions may be unrealistic (e.g., strict social distancing or isolation).

Prioritize support for accessing unemployment benefits and navigating other financial resources to prevent pandemic-induced mental health issues due to financial hardship. The COVID-19 pandemic disproportionately impacted the economic and employment outlook for this community. The pandemic was a double burden— it laid off workers and exacerbated financial problems. Many members who maintained employment were frontline workers who were at higher risk of contracting COVID-19.

Provide training and professional counseling services to expand job opportunities to this community. Improving the socioeconomic status of this community can improve the general health and financial stability of its members.

## Aims of the Survey

The survey aimed to describe sociodemographic characteristics, sources of trusted health information, technology utilization and access, and the impacts of COVID-19 on the Amharic-speaking residents of King County.

#### **Survey Methods**

**Design**: A survey was conducted among Amharic-speaking Ethiopian communities living in Washington State, USA.

**Study population:** All adult Ethiopian descendants who can speak Amharic living in Washington State were eligible to participate in the survey, although the majority of the respondents identified as King County residents.

**Sampling technique**: The survey link to the online questionnaire was texted weekly to 300+ Tesfa Program participants and their network referrals, based on who had not yet completed the survey. The Tesfa team also called each number on the list, offering to either conduct the survey over the phone, send a new survey link via text or email, or take the member off our contact list. Note: For less than 12 hours, the survey link was posted on Tesfa's Facebook and Instagram pages (see "Data Collection").

Study period: April 11 to May 15, 2021.

**Data collection**: The survey material was prepared in English and translated into Amharic. It included questions about sociodemographic characteristics, internet access, technology - computer and cellphone accessibility and usage, language skills, sources of health information, and the health and economic impacts of COVID-19. Initially, the English and Amharic versions of the survey were used to collect data online. However, within the first few hours of launching the survey online, the team noted a large number of scam responses. The program team took the survey offline immediately and posted only the Amharic version of the questionnaire with limited access. We also collected information from 14 participants using interviews over the phone using fluent Amharic speakers with training on how to administer the questionnaire over the phone. In total, 173 Amharic speakers in Washington State completed the survey.

#### **Analysis technique:**

We used R statistical software for analysis. We used appropriate measures of central tendency and dispersion, based on the nature of the distribution, to summarize continuous variables and frequency distribution for categorical variables. Tables and graphs were used to present the results.

# **Results**

# 1.1. Sociodemographic characteristics

A total of 173 Amharic-speaking individuals living in Washington State participated in the survey. About two-thirds of respondents were 35-54 years of age; 60% were female; about 84% were Orthodox Christian followers; only 3% were born in the USA; 67% of the households had children under 18 years of age, and more than 75% of the households had three or more members (Table 1).

*Table 1: Socio-demographic characteristics* 

Variable	Frequency	%
Age in years	•	
18-24	7	4.4%
25-34	27	17.1%
35-44	51	32.3%
45-54	46	29.1%
55-64	23	14.6%
66+	4	2.5%
Religion		
Orthodox Christian	139	83.7%
Muslim	8	4.8%
Protestant	12	7.2%
Others	7	4.2%
Native language		
Amharic	140	84.3%
Guragigna	10	6.0%
Tigrigna	10	6.0%
Oromiffa	6	3.7%
Birth country		
USA	5	3.1%
Ethiopia	151	93.2%
Other	6	3.7%
Age when immigrated to the USA		
As a child (<20)	23	16.1%
20-49	112	78.3%
≥50	8	5.6%
Household size		
1-2 people	38	23.3%
3-4 people	64	39.3%
≥ 5 people	61	37.4%
Family members living in a househ	old	
Children	115	66.5%
Parents	18	10.4%
My grandchild	3	1.7%
My nephew(s)/niece(s)	9	5.2%
My sibling(s)	12	6.9%
Spouse/significant other	80	46.2%
My in-laws	7	4.0%

#### 1.2. Education and income

About 93% of respondents attended formal school in Ethiopia, and 50% attended formal school in the USA. About 60% of the households had a monthly income of less than \$3,500 (Table 2), and 14% of them worked in professional or managerial level positions.

• Of the 108 (63.2%) respondents who provided information about their occupation, one-third of them were employed as drivers or were on janitorial services (Figure 1).

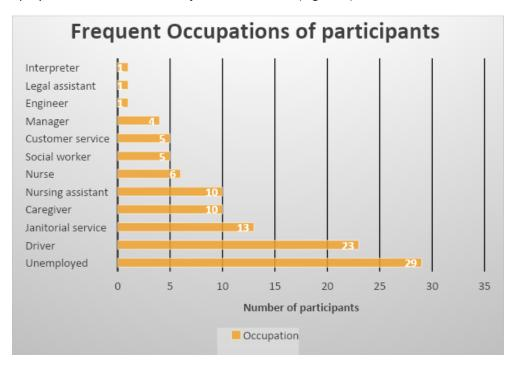


Figure 1: Occupation of participants

Table 2: Education and income of participants (household)

Variable	Frequency	Percent (%)
Highest level completed in Ethiopia		
Primary school	15	10.4%
Some secondary school	13	9.0%
Secondary school	56	38.9%
College, university, etc	59	41.0%
Highest level completed in the USA		
Less than high school	7	9.2%
High school or GED	9	11.8%
Associate degree/trade school	21	27.6%
Bachelor's degree	16	21.1%
Master's degree or higher	12	15.8%
Household monthly income		
\$0-\$500	8	5.8
\$500 - <\$1500	27	19.4
\$1,500 - <\$2,500	30	21.6

\$2,500 - < \$3,500	19	13.7	
\$3500+	28	20.1	
Preferred not to report	27	19.4	

# 1.3. Language skills

• Approximately 85% of respondents were native Amharic speakers; 95% were comfortable reading in Amharic, and about 74% were comfortable reading material written in English (Table 3).

Table 3:Participants' Language skills

Variable		Frequency	%
Reading in English	Not comfortable	1	0.6%
	Somewhat comfortable	42	25.9%
	Comfortable	56	34.6%
	Very comfortable	63	38.9%
Writing in English	Not comfortable	2	1.2%
	Somewhat comfortable	42	25.8%
	Comfortable	58	35.6%
	Very comfortable	61	37.4%
Speaking in English	Not comfortable	0	0.0%
	Somewhat comfortable	60	37.0%
	Comfortable	51	31.5%
	Very comfortable	51	31.5%
Reading in Amharic	Not comfortable	5	3.1%
	Somewhat comfortable	6	3.7%
	Comfortable	26	16.0%
	Very comfortable	125	77.2%
Writing in Amharic	Not comfortable	5	3.1%
	Somewhat comfortable	7	4.3%
	Comfortable	22	13.6%
	Very comfortable	128	79.0%
Speaking in Amharic	Somewhat comfortable	6	3.8%
	Comfortable	21	13.1%
	Very comfortable	133	83.1%

# 1.4. Cellphone and computer accessibility

Almost all respondents (99%) had a cellphone for personal use; about 98% of them also had internet access.

- The vast majority (88%) had a computer with internet access, of whom 95% were at least somewhat comfortable using a computer (Table 4).
- About 60% of respondents would use a computer to get health and medical-related information, and
   74% would use a cellphone for the same purpose (Figure 2).

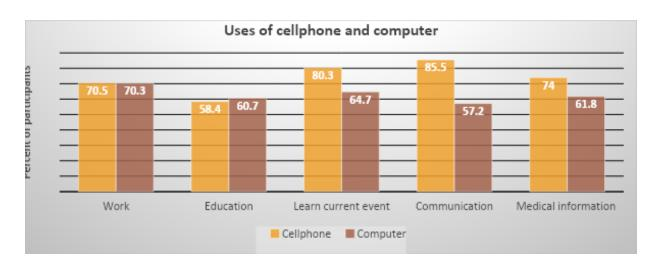


Figure 2: Use of cellphone and computer

Table 4: cellphone and computer accessibility and use

Variable	Frequency	%
Have internet access at home	164	97.6%
Have cell phone for personal use	165	98.8%
Uses cellphone to access the Internet	160	97.6%
Current phone plan		
Monthly data plan	124	76.1%
Per data usage	21	12.9%
Other	18	11.1%
Have a computer with internet access	147	88.0%
School supplied computer	32	21.9%
Computer use comfort level		
I don't know how to use	8	4.8
Somewhat comfortable	59	35.3
Comfortable	100	59.9

# 1.5. Internet communication

Nearly all, 96.4% (161/173), respondents have email, and 94.0% use social media; Facebook (67.1%), Viber (65.9%), Telegram (58.4%), and WhatsApp (57.2%) (Figure 3). About 20% of respondents are not comfortable downloading files, applications, or programs on a phone or computer (Table 5).

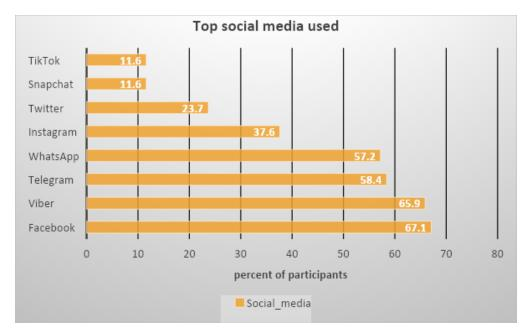


Figure 3: Top social media use

Table 5: Internet communication

Variable	Frequency	%
Comfortable in joining		
Online webinar on Skype or Zoom	149	92.0%
Finding and getting information from the Internet	157	97.5%
Downloading files from the Internet	130	81.2%
Creating and sending an email	156	96.3%
Sending and opening attachments in an email	149	92.0%
Downloading a new application or program on a phone or computer	126	80.3%
Communicate with friends and family		
Phone	162	93.6%
Text message	125	72.3%
Email	106	61.5%
Viber	125	72.3%
Telegram	97	56.1%
WhatsApp	104	57.2%
Social media (Facebook, Instagram, Snapchat)	76	43.9%

# 1.6. Health-related information

About 83% (139) of participants had health insurance. Almost half, 45.2% (71/157) of the participants had at least one family member test positive for COVID-19. About 65% (107) of respondents said they would more likely trust COVID-19 vaccine information if it comes from an Amharic-speaking Ethiopian community member.

One respondent reported that seven of their household members tested positive for COVID-19, the survey answer's maximum for COVID-19 cases in a household. More than half of respondents (57.7%) were already vaccinated by mid-May 2021, but 37% of respondents had difficulty getting to a vaccination site and signing up to get the vaccine (Table 6).

More than half of the respondents used virtual handouts (70.5%) and social media articles (51.4%) to learn about the COVID-19 test (Figure 4). Public health/Department of Public Health is the only health information source trusted by more than 50% of the respondents (Figure 5).

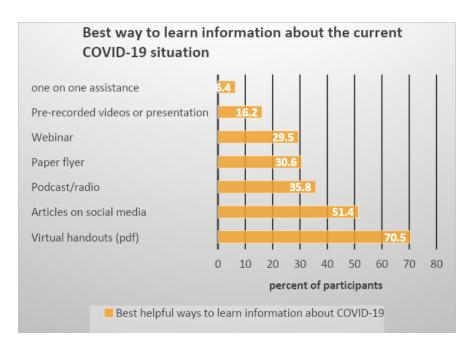


Figure 4:Best way to learn information about the current COVID-19

Table 6: Health-related information

Variable		Frequency	%
Type of health insurance			
,,,	Medicaid	21	15.1%
	Medicare	62	44.6%
	Through employer	56	40.3%
How many ho	useholds had COVID-19?		
	0	86	54.8%
	1-2	36	22.9%
	3-4	21	13.4%
	≥5	14	8.9%
Trust the gove	ernment approval process to ensure	the COVID-19 vaccine	e is safe for the public
	Full trust	70	42.4%
	Mostly trust	55	33.3%
	Somewhat trust	39	23.6%
	Do not trust	1	0.6%
How difficult	was it to and a vaccination site and	sign up to get the vac	cine?
	Very difficult	5	5.3%
	Somewhat difficult	30	31.9%
	Not difficult at all	59	62.8%
Likelihood of vaccinated			
	Already received the vaccine	89	54.3%
	Absolutely certain	36	22.0%
	Somewhat certain	28	17.1%
	Not likely	11	6.7%

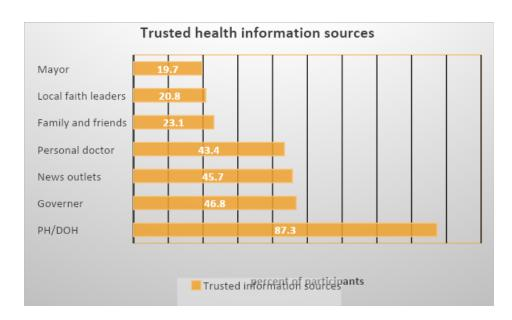


Figure 5: Trusted health information sources

# 1.7. Impact of COVID-19 on household income

The COVID-19 pandemic changed the total household monthly income of 68.9% of respondents. Among 62.6% (102/163) of respondents, at least one household member lost employment due to the COVID-19 pandemic, and 92.2% (94/102) applied for unemployment benefits. About 88.3% (83/94) received unemployment benefits. Only 15% reported no difficulty applying for unemployment benefits (Figure 6-8).

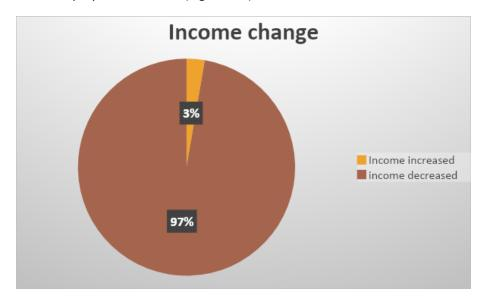


Figure 6: income change due to COVID-19 pandemic

Reasons for not applying for unemployment benefit

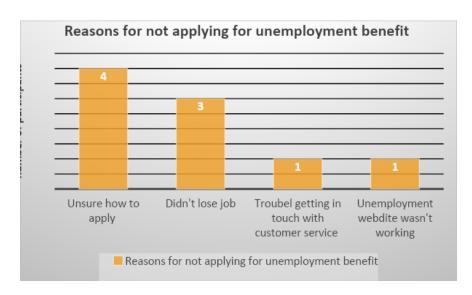


Figure 7: Reasons for not applying for unemployment benefit

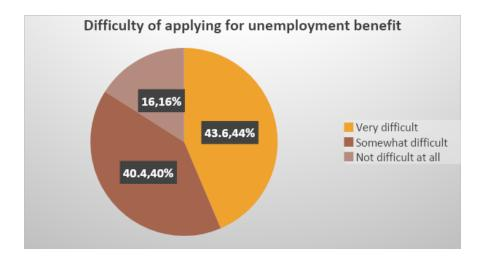


Figure 8: Difficulty of applying for unemployment benefit

#### 2. Discussion:

The vast majority of participants took the survey online. Thus, we believe responses regarding access and ease of use for technology are likely to overestimate the community's overall ability and comfort with technology. Similarly, we expect that this survey may overestimate socioeconomic status, levels of education, and language skills of the Amharic-speaking community, given that the most disenfranchised members of the community (those without access to the internet in this case) did not respond to the survey.

Yet, our team believes certain findings may be more broadly applicable than the results indicated by the survey. About 60-70% of the respondents indicated they were comfortable or very comfortable in

reading, writing, and speaking in English. Thus, health and medical information prepared in English might not reach more than 30% of the population. More than 90% had formal education in Ethiopia, and 18.5% had earned at least a four-year degree in the US. On the other hand, 36.7% of Washingtonians had at least a four-year degree in 2018 (3). This indicates that Amharic-speaking Ethiopian community members living in King County have lower educational attainment than the average citizen, impacting their occupation and household income.

Only 20% of participants reported an annual household income of above \$42,000. The income is consistent with prior reports of the median annual income of the Ethiopian diaspora being \$36,000 (1). In stark contrast, the median annual household income in Washington state in 2019 was \$78,687. About 45% of the respondents have an income close to or less than the poverty level for four-family households – \$26,500 (4). Thus, the Amharic-speaking Ethiopian residents in King County have a lower income and lower levels of educational attainment than the general Washingtonian (5). People who are low-income disproportionately suffer from health problems because of barriers to care that include insecure housing, child care, and food insecurity. Similarly, lower levels of education are associated with poor health outcomes (5). This population would benefit from health messages tailored to their specific needs. Public health messaging targets the greatest number of people, meaning the messaging may not reach those on the margins. Thus, tailored, culturally appropriate messages that resonate with the day-to-day experiences, values, and challenges of this population could help to maximize the Ethiopian community's comprehension of public health guidance and positively influence health behaviors.

Most survey respondents were in labor fields that classified them as essential workers; only 15 (13.9%) of the participants had professional-level jobs such as nursing, social work, or management. The proportion is lower than the general Ethiopian diaspora in the US (20%) (1). Since most respondents were essential workers or in the service industry, remote work was not an option, and social distancing would be difficult to practice. In addition, it is likely that practicing isolation at home (where space may be limited) after a suspected exposure or infection would be very difficult. Thus, there may be special considerations for this community and others with lower socioeconomic status communities that are at high risk. Future interventions and health education and promotion programs targeting this community should consider their socioeconomic status, feasibility, and practicability.

Almost all participants had access to the internet and computer in their house and had cell phones, and the majority were comfortable using the computer and/or cell phones (likely an overestimate of this population at large given the nature of the survey). The majority of respondents used it for communication, often over social media. Health information disseminated via the internet and/or phone could widely reach this community. More specifically, future health information dissemination using Facebook, Viber, Telegram, and WhatsApp- the most popular social media platform used by respondents- may be more effective in addressing the Amharic-speaking community.

About half of the survey respondents reported that at least one household member had tested positive for COVID-19. As of April 2021, there were about 101,953 both confirmed positive COVID-19 cases in King County (6), making the prevalence 4.5%. The prevalence among the Amharic-speaking community was much higher, though the data is at the household level. This could be because their work – janitorial services, driving, and home and nursing care – were frontline jobs that required physical presence and did not have the luxury of remote work. About 58% of the Amharic-speaking community had received one dose of the COVID-19 vaccine as of April/May 2021. Considering the COVID-19 vaccine was available for everyone in April, the vaccination prevalence in the Amharic-speaking community in King County was

encouraging. The vaccination rates were similar to the King County vaccination rate, in which over 70% of its qualified population received the COVID-19 vaccine in June 2021 (7). This number could have been increased with fewer barriers in getting to vaccination sites or using the online registration systems. About 37% of survey respondents reported difficulty getting to vaccination sites and signing up to get the vaccine. The high prevalence of COVID-19 from survey respondents signifies a critical need for improving vaccination efforts in this community. More support, including transportation, the ability to leave work to get the vaccine, and accessibility in signing up for a vaccination appointment, is needed to improve the Ethiopian community's access to life-saving vaccines.

About 65% of participants are more likely to trust health and vaccine information that comes from Amharic-speaking Ethiopian community members. Similarly, information from DOH is relied upon by nearly 90% of the respondents. Thus, organizations serving these communities should think of having professional Ethiopian language speakers to render the required message from DOH to prevent disease transmission and death, now and in the future. Public health advertisements that feature members of the Amharic-speaking community are also likely to be effective.

Severe financial hardship caused by the pandemic has been r in this group (68.9%) compared to the general adult and/or low-income population. After the coronavirus outbreak, about 21% of adults and 31% of lower-income adults' financial situation worsened in the US (8). A disproportionately higher number of survey participants (63%) had at least one unemployed household member. The unemployment rate in the US reached 14.8% in April 2020 and then decreased but remained at 6.1% in April 2021 (9). Even though 92.2% of participants applied for unemployment and 83.3% received benefits of those who applied, the majority of respondents (85%) had some difficulty submitting an application.

Overall, this community was hit hard by financial losses brought by the COVID-19 pandemic. This impact may affect individuals' decisions to seek health care and practice public health messaging. The emotional toll and the stress related to financial hardship may also have adverse mental health effects. Communities and agencies should provide support for accessing unemployment benefits and other financial relief resources to prevent mental health complications from the pandemic.

## Limitations of the study

There is very limited information about the Ethiopian community in Washington State. Taking into consideration the limitations related to sampling, study population inclusion criteria, and data collection techniques, the results from this study can be generalized to the whole Ethiopian community.

The sampling method for this survey drew largely from participants in the Tesfa Program. As a result, the sociodemographic composition of participants may not perfectly represent the Amharic-speaking community at large in Washington. Study participants were recruited using both social networks of volunteers, leaders of the Tesfa Program, and the network of Tesfa Participants (300+ program participants). However, the online nature of the survey didn't give all eligible population members an equal opportunity to participate and likely introduced some degree of selection bias. Therefore, we cannot say with certainty that our findings are entirely generalizable to the Ethiopian or Amharic-speaking community.

Some of the questions presented in the survey may lead respondents to answer favorable outcomes out of fear of judgment from others. Many survey questions, such as language proficiency and computer

skills, are prone to social desirability bias. Therefore, some of the measures might be overestimations of the true values in this community. In addition, there could be an information bias that emerged from people's variable interpretation of the survey questions.

Even with these limitations, we still believe our survey reached a broad demographic of Amharic-speaking Ethiopians in Washington and generally represents the demographics, behavior, access, beliefs, and public health attitudes of this community. These findings and recommendations benefit both public health and social service providers seeking to work with this population.

#### **Conclusion:**

COVID-19 severely impacted Amharic-speaking residents of Washington State, especially in King County. The prevalence of disease and economic crisis were (and remain) extremely damaging to this community. Substantial efforts should be made to prioritize access to health information, vaccines, treatment, and safety net/financial assistance since the pandemic has disproportionately impacted this population. Refer to the recommendations section for future public health and social services delivery to more effectively engage this unique community in King County.

#### References

- The Ethiopian Diaspora in the United States [Internet]. Institute Migration Policy (MPI). 2014 Jul [cited 2021 August 20]. Available from: https://www.migrationpolicy.org/sites/default/files/publications/RAD-Ethiopia.pdf
- A spike in King County foreign-born populations | The Seattle Times [Internet]. [cited 2021 June 25]. Available from: https://www.seattletimes.com/seattle-news/data/a-spike-in-king-county-foreign-born-population s/
- 3. Educational attainment | Office of Financial Management [Internet]. [cited 2021 June 11].

  Available from:
  https://ofm.wa.gov/washington-data-research/statewide-data/washington-trends/social-economic-conditions/educational-attainment
- 4. Costello AM. CIB: 2021 Federal Poverty Level Standards. 2021 [cited 2021 Sep 3]; Available from: https://www.federalregister.gov/documents/2021/02/01/2021-01969/annual-update-of-the-hhs-
- 5. US Department of Health and Human Services. Social Determinants of Health | Healthy People 2020 [internet]. 200 Independence Avenue, S.W., Washington, DC 20201. 2014 [cited 2021 Jun 25]. Available from: https://www.healthypeople.gov/2020/topics-objectives/topic/social-determinants-of-health
- 6. COVID-19 Data Dashboard :: Washington State Department of Health [Internet]. [cited 2021 Sep

- 3]. Available from: https://www.doh.wa.gov/Emergencies/COVID19/DataDashboard
- 7. COVID-19 Data Dashboard :: Washington State Department of Health [Internet]. [cited 2021 June 11]. Available from: https://www.doh.wa.gov/Emergencies/COVID19/DataDashboard
- 8. The COVID-19 pandemic's long-term financial impact | Pew Research Center [Internet]. [cited 2021 June 12]. Available from: https://www.pewresearch.org/social-trends/2021/03/05/a-year-into-the-pandemic-long-term-fin ancial-impact-weighs-heavily-on-many-americans/
- 9. Unemployment Rates During the COVID-19 Pandemic [Internet]. [cited 2021 June 12]. Available from: https://crsreports.congress.gov

# **Annex: Questionnaire (English and Amharic)**

Note: We changed the survey to be entirely in Amharic so this English is provided for your convenience.

#### **Tesfa Community Survey**

We are reaching out to ask the Amharic language speakers in King County to participate in our survey. This survey questions about using technology, issues around COVID-19, employment, and basic background info. We are collecting this information to create a best practice guide for social service and public health providers to better connect with the Amharic-speaking community.

All of your answers are anonymous and will only be used as part of the larger dataset. This survey will take between 15-20 minutes to complete. As a thank you, we are offering a \$10 gift card for your time. We know some of these are sensitive questions and we appreciate your thoughtful responses. All of these questions are specifically chosen to help the community be better served in the long run. Thank you for partnering with us on this adventure. Please email <a href="tesfaprogramkc@gmail.com">tesfaprogramkc@gmail.com</a> or text/call and leave a voicemail at (503) 663-8391 if you have any questions or need assistance via phone to complete the survey.

#### *അ*ീവു

በኪንግ ካውንቲ የሚኖሩ አማርኛ ተናጋሪ ማህበረሰቦች በዚህ የዳሰሳ ጥናት እንዲሳተፉ በመጠየቅ ላይ እንገኛለን ። ይህ የዳሰሳ ጥናት ቴክኖሎጇን ስለመጠቀም ፣ በ COVID-19 ዙሪያ ያሉ ጉዳዮችን ፣ ሥራን እና መሠረታዊ ዳራ መረጃን ይጠይቃል ። ይህንን መረጃ የምንሰበስበው ከአማርኛ ተናጋሪው ማህበረሰብ ጋር በተሻለ ሁኔታ ለመገናኘት ለማህበራዊ አገልግሎት እና ለህብረተሰብ ጤና አገልግሎት ሰጪዎች የተሻለ የእሰራር መመሪያ ለመፍጠር ነው ።

ሁሉም መልሶችዎ በሰወች ዘንድ የማይታወቁ ና በምስጢር የሚጠበቁ ሲሆን ለጥናቱ አባላት ብቻ ያገለግላሉ። ይህ የዳሰሳ ጥናት ለማጠናቀቅ ከ15-20 ደቂቃዎች ይወስዳል ። እንደምስጋና ፣ ለእርስዎ ጊዜ የ 10 ዶላር የስጦታ ካርድ እናቀርባለን።

ከነዚህ ውስጥ ጥቂቶቹ ስሜታዊ ጥያቄዎች መሆናቸውን እናውቃለን እናም ሃላፊነት የተሞላበትን ምላሾችዎን እናደንቃለን ፡፡ እነዚህ ሁሉ ጥያቄዎች በተለይ የተመረጡት ህብረተሰቡን በረጅም ጊዜ በተሻለ ሁኔታ እንዲያገለግል ለማገዝ ነው ። በዚህ ላይ ከእኛ ጋር በመተባበርዎ እናመሰግናለን ። የዳሰሳ ጥናቱን ለማጠናቀቅ ማንኛውም ጥያቄ ካለዎት ወይም ድጋፍ ከፌለጉ እባክዎ በሚከተለው ኢ.ሜይል tesfaprogramkc@gmail.com ደግኙን ወይም በስልክ ቁጥር (503) 663-8391 የድምጽ መልእክት ይተውልን

TECHNOLOGY		
QUESTION	ANSWER CHOICES	
1. Do you have a cell phone available for your own personal use? ለራስዎ የግል አገልግሎት የሚውል ሞባይል አለዎት?	a. Yes አዎን b. No የለም → Q5 ጥያቄ ቁጥር 5	
2. Do you use your cell phone or tablet to access to the internet (via Wi-Fi or data)? የሞባይል ስልክዎ ወይም ታብሌትዎ የኢንተርኔት አገልግሎት ለማግኘት የጠቀሙበታል ወይ?	a. Yes አ <i>ዎን</i> b. No የ <b>ለ</b> ም	
3. What do you use your cell phone for? Please select all that apply: ምባይል ስልክዎን ለምን አገልግሎት ይጠቀሙበታል ? አባክዎ የሚመለከታቸውን በሙሉ ይምረጡ	a. Do work-related tasks ለስራ እና ተያያቸ ጉዳዮች  b. For homework for school or for education purposes ለት/ት ወይም ቤት ስራ ለመስራት  c. Learn about current events or read the news ዜና ና ወቅታዊ ጉዳዮችን ለመከታተል  d. Communicate with friends or family members ከቤተሰብ እ ከጻደኛ ጋር ለመገናኘት  e. Get health or medical information የጤና መረጃ ለማግኘት  f. Other (What else do you use the smartphone for?) ሌላ ካለ ይጠቀስ	
4. What is your current phone plan? የምባይል ስልክ አገልግሎት ሽፋንዎ ምንምን ያካታል	a. Monthly data plan (picture text messages included) ወርሃዊ ኢንተርኔት አገልግሎት (የምስል መልእክቶ ችን ጨምሮ) b. Pay extra for picture text messages ለምስል መልእክቶ ች ተጨማሪ ክፍያ ይክፍላሉ c. Pay per data usage በተጠቀሙት የኢንተርኔት ልክ መጠን ይክፍላሉ d. Don't Know	

5. Do you have at least one computer in household with internet access? በቤትዎ ውስጥ የኢንተርኔት አግልገሎ የሚያገኙበት /መዳረሻ ያለው ቢያንስ እንያ ከምፒውተር አለዎት?	b. No የለም→ Q9  ተያቄ ቁጥር 9
6. Is the computer school supplied or no ኮምፒውሩ ስትምህርት ቤት የተቀበሉት ነ	
7. How comfortable are you using a computer? ትምፒውተር ለመጠቀም ምን ያህል ምችን	a. I don't know how to use a computer ኮምፒተርን እንዴት እንደምጠቀም
8. What do you use a computer for? Ple select all that apply: ኮምፒተርን ለምን ይጠቀሙበታል? አባክዎ የሚመለከታቸውን በሙሉ ይምረጡ	ease a. Do work-related tasks ከሥራ ጋር የተያያዙ ጉዳዮችን ያከናውኑ
9. Do you have internet access in your household? በቤትዎ ውስጥ የኢንተርኔት አገልግሎት አ	a. Yes አዎን→ Q11 ጥያቄ ቀጥር 11 b. No የለም c. Don't know አላውቅም
10. Do you have an email address? የኢሜል አድራሻ አለዎት?	a. Yes አ <i>ዎን</i> b. No የ <b>ለ</b> ም
11. Do you use social media websites or app(s), such as Facebook, WhatsApp others?  አንደ ፌስቡክ ፣ ዋትስአፕ እና ሌሎች ያሉ የማኅበራዊ ሚዲያ ዎችን ወይም መተግበሪያዎችን ይጠቀማሉ?	a. Yes አዎ

12. What social media website or app(s) do	a. Facebook
you use? Please select all of the ones you	ራ <sub>ስ</sub> ስቡክ
use.	b. Instagram
የትኛውን ማህበራዊ ሚዲያ (ዎች) ይጠቀማሉ?	ኢንስታግራም
እባክ <i>ዎን</i> የሚጠቀ <i>ሙባቸውን</i> ሁሉ ይምረጡ ።	c. Twitter ትዊተር
	d. TikTok
	u. በአገሪአ ቴክቶክ
	e. WhatsApp
	የትስአፕ
	f. Viber
	រី៩០៤
	g. Telegram
	ቴሌግራም
	h. Snapchat
	ስናፕ ቻት
	i. Other: (What is it called?)
	ሌላ: (ምን ይባላል?)
13. How do you communicate with friends	a. Phone
and family? Please select all that apply:	በስልክ
ከጻደኞችዎ እና ከቤተሰብዎ <i>ጋ</i> ር እንዴት	b. Text Message
ይነ <i>ጋገራ</i> ሉ?	በጽ <i>ሁፍ መ</i> ልለክተ
ይምረጡ	c. Email በኢ <i>ሜ</i> ይል
	d. Viber ่าึ๊&กc
	e. Telegram
	ቴሌግራም
	f. WhatsApp ዋትስአፓ
	l
	g. Messaging on social media (i.e. Instagram, Facebook, Snapchat)
	በማህበራዊ አውታረመረቦች
	(ለምሳሌ ኢንስታግራም ፣ ፌስቡክ ፣
	ስናፕቻት) ላይ መልእክት በመላላክ
	h. Other: (What is it called?)
	ሌላ: (ምን ይባላል?)
14. Are you or others in your household	Joining an online webinar on Skype or Zoom?
comfortable?	በኢንተርኔት ቀጥታ የሚተላለፉ ኮንፌርንሶችን ወይም
<u> </u> እርስዎ ወይም ሌሎች ቤተሰቦችዎ የሚከተሉት	በስካይፕ ወይም በዙም <i>መ</i> ሳተፍ?
ጉዳዮች ይመቿችዋል?	a. Yes አዎን
	b. No የለም
	Finding and getting information from the
	internet?
	ከኢንተርኔት መረጃ መሬለግ እና ማግኘት?
	a. Yes አዎን
	b. No የለም
	Downloading files from the internet?
	ፋይሎችን ከኢንተርኔት <i>ጣውረ</i> ድ?

a. Yes አዎን
b. No የለም
Creating and sending an email?
ሊ <b>ሜ</b> ል መክፌትና እና መላክ?
a. Yes አ <i>ዎን</i>
b. No የስም
Sending and opening attachments in an email?
ፋይሎችን በኢ <i>ሜል መ</i> ላክ እና <i>መክ</i> ፌት?
a. Yes አዎን
b. No የ <b>ለ</b> ም
Downloading a new application or program on
your phone or computer?
አዲስ መተግበሪያ ወይም ፕሮግራም በስልክዎ ወይም
በኮምፒተርዎ ላይ ማውረድ?
c. Yes አዎን
d. No የ <b>ለ</b> ም

	d. No የስም	
COVID-19		
QUESTION	ANSWER	
15. Do you have health insurance? የጤና መድን አለዎት?	a. Yes ねかかb. No የれが → Q22	
16. What type of health insurance do you have? ምን ዓይነት የጤና መድን ሽፋን አለዎት?	a. Medicare ሜዲኬር b. Medicaid/ Apple Health ሜዲኬይድ / አፕል ጤና c. Insurance through your Employer በአሰሪዎ በኩል <i>ሙድን</i>	
17. How many people in your household (including yourself) were diagnosed with COVID-19? በቤትዎ ውስጥ ስንት ሰዎች (ራስዎን ጨምሮ) በ COVID-19 ተይዘው ነበር?	Drop Down: a. None የለም b. 1-10 1-10 c. Don't Know አላው ቅም d. Prefer not to answer	
18. What resources do you use to learn about the COVID-19 disease? Please pick your top 3 resources. ስለ COVID-19 በሽታ ለማወቅ ምን ምን ምንጮችን ይጠቀማሉ? ለባክዎን የበለጠ የሚጠቀሙ ቧቸው 3 የመረጃ ምንጮች ይምረጡ ።	a. WA State Department of Health ዋሽንግተን ስቴት የጤና መምሪያ b. Public Health Seattle King County ኪንግ ካውንቲ ሲያትል ጤና መምሪያ c. Center for Disease Control & Prevention (CDC) የበሽታ መቆጣጠሪያ እና መከላከል ማዕከል (ሲ.ዲ.ሲ.) d. Personal Doctor	

	e. Social Media
	ማህበራዊ ሚዲያ
	f. Newspapers
	<i>ጋ</i> ዜጦች
	g. Local News
	የአካባቢ ዜና
	h. National News
	ብሔራዊ ዜና
	i. Radio
	6º2°
	j. Tesfa Weekly Events
	የተስፋ ሳምንታዊ <i>መ</i> ርሃ ግብሮች
	k. Faith leaders
	የእምነት መሪዎች
	I. Friends & Family (Word of mouth)
	ጻደኞች እና ቤተሰቦች (ወሬ)
	m. None
	የለም
	n. Other: What other resources do you
	use?
	ሌሳ-ምን ሌሎች ሀብቶች ይጠቀማሉ?
19. What of the following best helps you	a. Paper flyer/handout
learn information about the current	በራሪ ወረቀት / ጽሑፎች
COVID-19 situtation? Please pick all	b. Virtual handout/PDF
applies.	የኢንተርኔት ጽሑፍ / ፒ.ዲ.ኤፍ.
	c. Podcast/radio
ስለ ወቅታዊው የ COVID-19 ሁኔታ መረጃን ለማግኘት	ፖድካስት / ሬዲዮ
ከሚከተሉት ውስጥ የትኞቹ የበለ <sub>ጠ</sub> ይረ <i>ዱዎታ</i> ል?	d. Pre-recorded presentation or video
እባክዎን የሚጠቀ <i>ሙ</i> ባቸውን ሁሉ ይምረጡ ።	ቀድሞ የተቀዳ ትምህርት ወይም ቪዲዮ
	e. Webinar with open question & answer
	sessions
	ዌብናር/ኮንፌርንስ ከክፍት ጥያቄ እና <i>መ</i> ልስ
	ክፍለ-ጊዜዎች ጋር
	f. One on one assistance
	አንድ በአንድ እርዳታ
	g. Articles on social media
	የማህበራዊ <i>ሚዲያ መ</i> ጣዮፎች
	h. Other: What helps you learn?
	ሌሳ: <i>- ለመጣር ምን ይረዳዎ</i> ታል?
20. Who on this list do you trust to tell	
	i. Washington State Department of Health
you information and guidance about	i. Washington State Department of Health የዋሽንግተን ስቴት የጤና መምሪያ
you information and guidance about COVID-19? (Select your top 3)	,
_	የዋሽንግተን ስቴት የጤና <i>መ</i> ምሪያ
_	የዋሽንግተን ስቴት የጤና መምሪያ j. Governor
COVID-19? (Select your top 3)	የዋሽንግተን ስቴት የጤና መምሪያ j. Governor
COVID-19? (Select your top 3) ከሚከተሉት ውስጥ ስለ COVID-19 መረጃ እና መመሪያ	የዋሽንግተን ስቴት የጤና መምሪያ j. Governor የዋሽንግተን ስቴት አስተዳዳሪ

Г	am x 1 b am
	የግል ሐኪም m. News outlets
	m. News outlets የዜና አውታሮች
	n. Local Faith Leaders
	n. Local Faith Leaders የአከባቢው የእምነት መሪዎች
	o. Family & Friends ቤተሰብ እና ጓደኞች
	16471411 ለን <i>ሳ</i> ዶን ጥ
21. Do you trust the government	a. Fully Trust
approval process to ensure the	<i>ሙ</i> ሉ በሙሉ አምናለሁ
COVID-19 vaccine is safe for the	b. Mostly Trust
public?	በአብዛኛው አምናስሁ
	c. Somewhat Trust
የ COVID-19 ክትባቱ ለሕንተብ ደህንንቱ የተጠበቀ	በተወሰነ ደረጃ እምነት እምናለሁ
<i>መሆኑን</i> ለጣረ <i>ጋ</i> ገጥ በመንግስት የጣረጋገጫ ሂደት	d. Do not trust
ያምናሉ?	ስሳም <i>ን</i> ም
22. Are you more likely to trust the	a. A lot more likely በሚገባ የማምነው
COVID-19 vaccine information if the	ይመስለኛል
info comes from an	b. A bit more likely በ <i>መጤት የጣ</i> ምነው
Amharic-speaking Ethiopian	ይ <i>መ</i> ስለ <b>ኖል</b>
community member?	c. It makes no difference ልዩነት
,	አይኖረውም
	d.
የኮረና ክትባት የሚ <i>መ</i> ለከት <i>መረጃ</i> ከአማርኛ ተና <i>ጋ</i> ሪው	
የኢትዮጵ <i>ያ ማህ</i> በረሰብ አባል ቢሰ <i>ሙ</i> ት የበለጠ	
የሚያምኑት ይመስለዎታል?	
23. What were or are your main	
concerns surrounding the COVID-19	
vaccine? Please select all that apply.	
የኮረና ክትባት በተመለከት ያለዎት ቅሬታ ወይም ስጋት	
ምንድነው? ከሚከተሉት አጣራጮች የሚመለከታቸውን	
ይምረ <b></b> ሞ።	
24. Have you received the vaccine?	a. Yes አዎ
የኮረና ክትባት ተክትበዋል?	b. No → Q34 አልተከተብኩም → か34
25. How difficult was it finding information	a. Very Difficult>Q36 በጣም አስቸ <i>ጋ</i> ሪ
about the vaccine and where to get	ነበር>ጥ36
vaccinated?	b. Somewhat Difficult>Q36
ስለ ክትባቱ <i>መረጃ ማግኘትና</i> ክትባቱን መከተብ	ትንሽ አስቸጋሪ ነበር>ጥ36
ምን ያክል አስቸጋሪ ነበር?	c. Not difficult at all>Q36
- · · · · · · · · · · · · · · · · · · ·	ምንም አስቸጋሪ አልነበረም>ጥ36
1	

26. Once eligible, how likely are you to receive the COVID-19 vaccine?	a. Already received the vaccine Q37 ተስትቢያለሁ
የኮረና ክትባት ለማግኘት <i>መ</i> ስራርቶች ቢያጧሉ የመከተብ አድለዎ ምን ያክል ነው?	b. Absolutely Certain → Q37 በርግጠኝነት አስተባለሁ ጥ37 c. Somewhat certain → Q37 የምስተብ ይመስለኛል ጥ37 a. Not Likely አልስተ-ብም
27. What would make you feel more certain or comfortable to get the vaccine? ምን ቢሆን ነው ክትባቱን እንደሚከተቡ አርግጠኛ የሚሆኑት ወይም ለመከተብ ፍላጎት የሚኖርዎት?	Open ended question

EMPLOYMENT	
QUESTION	ANSWER CHOICES
28. What do you do for work? ስራዎት ምንድ ነው?	a. Stay at home parent/caretaker በቤት ውስጥ ልጅ አሳዳጊ Taxi/Uber/Lyft Driver ታክሲ/ Uber/Lyft ሹፌር b. Healthcare/Nursing Assistant የጤና ሙያተኛ/ የነርስ ረዳት Sales Person የሽያጭ ባለሙያ/ ካሽር  c. Tech/IT የኮምፒተር ባለሙያ d. Grocery Store/Retail የመጠጥ ቤት ስራተኛ /ሻጭ e. Childcare በመዋእለ ህጻናት ስራተኛ f. Public Transportation (i.e. metro driver) የህዝብ መጓጓዣ (ሜትሮ ባስ) ሾፌር g. Parking attendant ፓርሲንግ ስራተኛ h. I am not currently employed. በአሁኑ ሰዓት ስራ የለኝም i. Other: What is your job? ሌላ፡ ሥራዎ ምንድን ነው?
29. What is your household's CURRENT monthly income? This is the total for everyone in the household. A rough guess is great.  በዚህ ወቅት የቤትዎ (ቤተሰብዎ) ወርሓዊ ገቢ ስንት ነው? በቤትዎ ዉስጥ የሚኖሩት የሁሉንም ቤተሰቦች ገቢ ይጨምራል። ግምትም ቢሆን ችግር የለውም።	aper month በ ወር b. Prefer not to answer አለ <i>መናገር</i> አመርጣለሁ
30. Did the COVID-19 pandemic change your TOTAL household monthly income?	a. Yes አዎ b. No → Q39 የለም ጥ41

	I I
የኮረና ወረርሽኝ የቤተሰብዎ ወርሓዊ ገቢ ቀይሮታል	
ወይ?	
31. How has your household monthly income	a. Increased ഫ <i>ംപര</i> ം
changed during the COVID-19 pandemic?	b. Decreased ቀነሰው
,	D. Decreased 471165
እንዴት ነው የኮረና ወረርሽኝ የቤተሰብ <i>ዎን</i> ወርሓዊ	
ገቢ የቀየረው?	
32. Did you or anyone in your household lose	a. Yes እ <i>ዎ</i>
employment in the past year?	b. No → Q45 የለም <i>ጥ</i> 45
employment in the past year:	b. No → Q45 1117 145
እርስዎ ወይም ሌላ የቤተሰብ አባል ባለ <i>ፌው እን</i> ድ ዓ <i>መ</i> ት	
ስራውን ያጣ ሰው አለ?	
33. Did you or anyone in your household	a. Yes → Q43 አዎ 44
apply for unemployment benefits in the	b. No የለም
	b. No TH
past 12 months?	
ባለፉት አስራ ሁለት ወራት አርስዎ ወይም ሌላ	
የቤተሰብዎ አባል የስራ እጦት ድጎማ	
(አንኢምፕሎይመንት በነፊት) ለማግኘት ያመለከተ አለ?	
34. Why didn't you apply for unemployment?	a. Didn't lose job
Please select all that apply.	ስራየን ስላልለቀቅኩኝ
,	
ለምንድን ነው የስራእጦት ድጎጣ (አንኢምፕሎይ <i>መን</i> ት	b. Lack of access to computer
በነፊት) ለማግኘት ያላመለክቱት?	በኮምፒተር እጥረት ምክንያት
	c. Not comfortable using a
	computer
	ኮምፒተርን ለ <i>መ</i> ጠቀም ምቹ
	· · · · · · · · · · · · · · · · · · ·
	አይደለም
	d. Unsure how to apply
	<i>እን</i> ዴት <i>ጣመ</i> ልከት <i>እንዳ</i> ለብዎ
	<u> </u> ለርግጠኛ አይደሉም
	e. Trouble using website
	ኢንተርኔትመጠቀም ላይ ችግር
	f. Trouble getting in touch with
	customer service
	ከደንበኞች አገልግሎት ጋር መገናኘት
	ላይ ችግር
	g. Unemployment website
	የስራ አጥነት መሙያ ድር ጣቢያ
	እየሰራ እልነበረምwasn't working
	h. Other: What is your reason?
	ሌላ-የእርስዎ ምክንያት ምንድነው?
35. How difficult was it for you or the people	a. Very difficult
in your household to apply for	በጣም አስቸ <i>ጋሪ</i> ነበር
unemployment benefits?	b. Somewhat difficult
እርስዎ ወይም ሌላ የቤተሰብዎ አባል የስራ <u></u> ለጦት	ትንሽ አስቸጋሪ ነበር
ድጎማ (አንኢምፕሎይ <i></i> ማት በነፊት) ለማግኘት	c. Not difficult at all
<i>ማ</i> ልስቻ መላክ ምን ያክል ከባድ ነበረ?	ምንም አስቸ <i>ጋ</i> ሪ አልነበረም
36. Were you or anyone in your household	a. Yes አዎ
able to receive unemployment benefits?	b. No የለም
able to receive unemployment benefits:	D. INU 1117

እርስዎ ወይም ሌላ የቤተሰብዎ አባል የስራ <i>እ</i> ጦት ድጎማ	
(አንኢምፕሎይመንት በነፊት) ያገኘ አለ?	

DEN	//OGRAPHICS
QUESTION	ANSWER CHOICES
37. What is your gender identity?	a. Male ወንድ
ጾ <b>ት</b> ?	b. Female ሴት
38. What is your practicing religion? የምን እምነት (ሀይማኖት) ተከታይ ነዎት? 39. What is your age? In full years	a. Ethiopian Orthodox Christian የኢትዮጵያ ኦርቶዶክስ ክርስት ያን b. Muslim እስልምና c. Protestant ፕሮቴስታንት d. Catholic ካቶሊክ e. Other ሌላ
እድ <sup>መ</sup> ዎት ስንት ነው? በሙሉ ዓመት	
40. What is your native language? የአፍ መፍቻ ቋንቋዎ ምንድን ነው?	a. Amharicአ <i>ጣርኛ</i> b. Guaragigna ጉራጊኛ c. Tigrigna ትግርኛ d. Oromiffa ኦሮምኛ e. Other ሌላ
41. How comfortable are you ምንያክል ይችላሉ	Reading in English? እንግሊዘኛ አንብቦ መረዳት  a. Not comfortable at all ምንም አልችልም  b. Somewhat comfortable በመጡ አችላለሁ  c. Comfortable ኢትላለሁ  d. Very Comfortable/Fluent በጣም/ በሚገባ አችላለሁ  Writing in English? እንግሊዘኛ መጻፍ  e. Not comfortable at all ምንም አልችልም  f. Somewhat comfortable በመጡ አችላለሁ  g. Comfortable ኢትላለሁ  h. Very Comfortable/Fluent
	Speaking English? እንግሊዘኛ መናገር
	a. Not comfortable at all ምንም አልችልም

	b. Somewhat comfortable
	በመጠኑ እችላለሁ
	c. Comfortable
	እ <del>ቸ</del> ላለሁ
	d. Very Comfortable/Fluent
	በጣም/ በ <i>ሚገ</i> ባ እችላለሁ
	,
42. How comfortable are you	Reading in Ahmaric? አማርኛ አንብቦ መረዳት
ምን ያህል ምቾት ይሰማዎ ታል/ይችላሉ	a. Not comfortable at all
·	ምንም አልችልም
	b. Somewhat comfortable
	በመጠኑ
	c. Comfortable
	እቸሳለሁ
	d. Very Comfortable/Fluent
	በጣም/ በሚገባ አችላለሁ
	Writing in Ahmaric? አማርኛ መጻፍ
	a. Not comfortable at all
	ማንም አልችልም
	b. Somewhat comfortable
	በመጠኑ እችላለሁ
	c. Comfortable
	እ <del>ቸ</del> ላለሁ
	d. Very Comfortable/Fluent
	በጣም/ በ <i>ሚገ</i> ባ እችላለሁ
	Speaking in Abmaria > Mat - and
	Speaking in Ahmaric? አማርኛ መናገር
	a. Not comfortable at all
	ምንም አልችልም
	b. Somewhat comfortable
	በመጠኑ
	c. Comfortable
	እ <del>ቸ</del> ላለሁ
	d. Very Comfortable/Fluent
	በጣም/ በ <i>ሚገ</i> ባ እ <i>ች</i> ሳለሁ
43. What zip code do you live in?	a. (Types in Zip Code)
የሚኖሩበት የአከባቢ መለያ ቁጥር (zip code) ስንት ነው?	(የሚኖሩበት
	 የአከባቢ መለያ ቁጥር መይም zip
	code ይጻፉት)
44. In what country were you born?	a. United States 55
የተወለዱበት እገር የት ነው?	a. Officed States 33 አሜሪካ 55
TI WIT PITE NIGHT IW :	b. Ethiopia
	·
	ኢትዮጵያ
	c. Outside US and Ethiopia
	ሌላ አገር
45. When did you immigrate to the US?	a. as a child

may mub = ti = = 1	λ X 3 0 λ υ X
ወደ አ <i>ሜሪካ መቼ መ</i> ጡ <b>?</b>	ልጅ <i>እያለሁኝ</i>
	b. In your 20s/30s/40s
	20-49 ዓመት እያለሁ
	c. 50s & older
	50 ዓመትና ከዛ በላይ እያለሁ
	d. Prefer not to answer
	<i>መና</i> ገር አልፈልግም
46. How many people currently live in your	a. 1-2 people 1-2 ሰው/ሰዎች
household (including yourself)?	b. 2-4 people 2-4 ሰዎች
አሁን በሚኖሩበት ቤት ውስጥ ስንት ሰው ይኖራል ወይም	c. 4-6 people 4-6 ሰዎች
የቤተሰብዎ ቁጥር ስንት ነው?	d. 6 or more people
	6 ወይም ከዛ በላይ
	e. Prefer not to say
	<i>መናገ</i> ር አልፈልግም
47. Are there any children under the age of	a. Yes አለ
18 in your household?	b. No የለም
በቤተሰብዎ ውስጥ ከ18 ዓመት በታች የሆነ ልጅ አለ?	
48. What family members live in your	a. My Child/Children ልኟ/ልጆቼ
household? (select all that apply)	b. My Parent(s) ወላጆቼ
	c. My Grandchild/grandchildren
ከርስዎ <i>ጋ</i> ር በአንድ ቤት ውስጥ የሚኖሩ የቤተሰብ አባላት	የልጆቼ ልጆች
<i>እነጣናቸው? ትክ</i> ክል <i>የሆነውን ሁሉ ይምረ</i> ጡ	d. My grandparent(s) አዖቶቼ
	e. My nephew(s)/niece(s) የሕኔ
	ስህት/ወንድም ልጅ
	f. My sibling(s) እህቲ/ወንድሜ/ እህት
	ወንድሞቼ
	g. My spouse/significant other
	ባለቤቴ/ወዳኟ
	h. My in-laws
	አማቾቼ
49. Did you attend school in Ethiopia?	a. Yes ħタ
እትዮጵያ ውስጥ ተ ምረው ነበር?	b. No → Q 60 አልተማርኩም → <b>ጥ</b> 60
ATT Ny with 17 dw ma;	b. No Agoonal raily Aroo
50. What is the highest degree of education	a. No formal education
you <b>completed</b> in Ethiopia?	ምንም አልተማርኩም
በኢትዮጵያ የደረሱበት ከፍተኛ የትምህርት ደረጃ	b. Some secondary school
የትኛውን ነበር?	መለስተኛ ሁለተኛ ደረጃ
	c. Secondary School
	ሁለተኛ ደረጃ ጨርሻለሁ
	d. Tertiary School
	ካሌጅ ወይም ዩኒቨርሲቲ
	e. Prefer not to say
	መናገር አልፌልግም
51. Have you attended school in the US2	
51. Have you attended school in the US?	
አሜሪካ ውስጥ ተምረዋል	a. No 63 አልተማርኩም → ጥ 63
52. What is the highest degree of education	a. Some High School
you <b>completed</b> in the US?	የተወሰነ ሁለተኛ ደረጃ

በአሜሪካ የደረሱብት ከፍተኛ የትምህርት ደረጃ	b. Certificate
የትኛውን ነበር?	ሰርቲፊሴት
	c. High School
	ሁስተኛ ደረ <u>ጃ</u> ጨርሻለሁ
	d. Associates Degree
	ዲፕሎማ (Associates Degree)
	e. Bachelor's Degree
	የመጀመርያ ድግረ
	f. Master's Degree
	የሁለተኛ (ማስተርስ) ድግሪ
	g. Ph.D. or higher
	ፒ.ኤች.ዲ (Ph.D.)ና ከዛ በላይ
	h. Trade School የቢዚነስ ወይም
	ንግድ ትምህርት
	i. Prefer not to say መመለስ
	አልፌልግም
53. Thank you for taking this survey. Please	a. Amy's Merkato አ <i>ሚ                                   </i>
select from the following gift cards to be	b. Target ታርጌት
sent to you.	c. Amazon አ <i>ማ</i> ዞን
በዚህ የዳስሳ ጥናት ስለተሳተፉ እጅግ አድርገን	d. Safeway ሴፍወይ
<i>እናመ</i> ሰግናለን።	,
ስጦታ ስላዘ <i>ጋጀን ከሚከተሉት የስጦታ ካርዶች (gift</i>	
card) የሚራለጉትን ይምረጡ	
54. How would you like this gift card to be	d. Email በኢሜይል
delivered?	e. Mailed → Q64 በፖስታ → か65
የስጦታ ካርዱ እንዴት ነው እንዲደርስዎት	<b>Q</b>
የሚፈለጉት?	
55. What is your email address?	
ኢሜይልዎትን (Email) ይጻፉ?	
56. What is your name & mailing address?	
After the surveying is complete and we	
send your gift card, all personal	
information will be removed from our	
records.	
ስምዎት ማን ይባላሉ? የዳሰሳ ትናቱ ካለቀ በኋላ	
ስምፆትንና እርሱዋን ሊገለጽ የሚችሉትን መረጃዎች	
ከማህደራችን እንሰርዛቸዋለን	
IL TONGT / A /IIGITTII /	

## Final screen:

Thank you for completing the survey. The information you have shared will help King County organizations better serve the Ethiopian community in the future. After the surveying is complete and we send your gift card, all personal information will be removed from our records.

መዝግያ

በዚህ የዳሰሳ ጥናት በመሳተፍዎ በድጋሚ እናመሰግለን። የሰጡን ምላሾች የኪንግ ካውንቲ ድርጅቶች የኢትዮጵያ ኮሚኔቲ ማህበረሰብን ለማገልገል ይጠቀሙበታል።የዳሰሳ ጥናቱ ከተጠናቀቀና እርስዎም የስጦታ ካርድዎተን ካገኙ በኃላ ስምዎትንና እርሱዋን የሚገልጹትን መረጃዎች ከማህደራችን እንሰርዛቸዋለን።

If you have any questions or concerns, please email <u>tesfaprogramkc@gmail.com</u>, and we will get back to you. Thank you for your time and support!

ይህንን የዳሰሳ ጥናት በተመለከተ ጥያቄ ወይም ቅሬታ ካለዎት፣ በዚህ እሜይል <u>tesfaprogramkc@gmail.com</u> መልእክት ይላኩለን እኛም በተሎ እንመልሳለን።

ለሰጡን ጊዜና ላደረጉልንን ትብብር እጅግ አድረገን እናመሰግለን።